

## POSITIVE CAREER OUTCOMES REPORT

May 2017 Graduates | 6 months after graduation

**85**%

of survey respondents reported employment in a position related to their career goals

**86**%

of survey respondents reported employment in a position related to their major area of study

**79**%

of survey respondents reported satisfaction (satisfied or very satisfied) with their current occupation 83%

**POSITIVE OUTCOMES** 

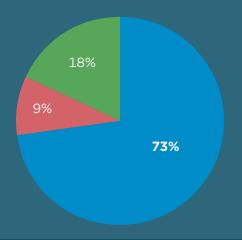
Working full- or part-time
Enrolled in continuing education
Serving in Military or as a Volunteer

240
MAY 2017 TOTAL
GRADUATES

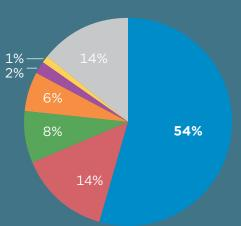
GRADUATES WITH VERIFIED OUTCOMES

# PRIMARY STATUS by Degree Level

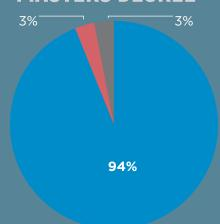
#### **ASSOCIATES DEGREE**



### **BACHELORS DEGREE**



#### **MASTERS DEGREE**





Working full-time



Working part-time



Enrolling in additional education



Seeking additional education

Engaged in military service



Engaged in volunteer service



Unemployed and seeking employment



Unemployed and not seeking employment

**Business Services** 

## **TOP INDUSTRIES**

Education Healthcare

Manufacturing
Retail/Wholesale



Religion

Law Enforcement / Security



Sports & Rec.